

Session 7 EAFm cycle overview

Essential EAFm training
Date | Place



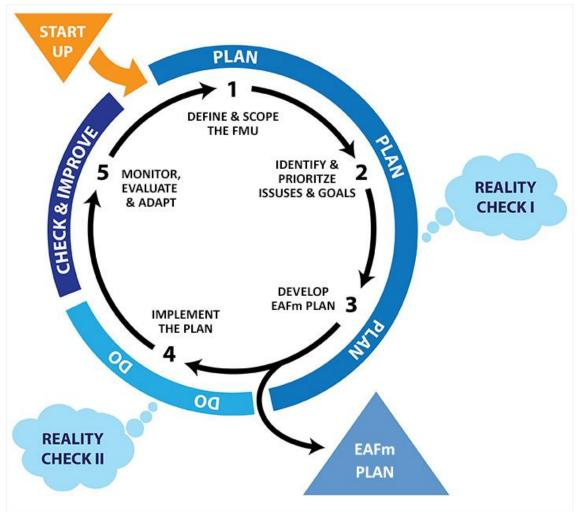
Session objectives

After this session you will be able to:

- Describe the key steps of the EAFm cycle and how to plan, implement and monitor EAFm
- Identify the planning steps in EAFm cycle
- Describe the outline of an EAFm plan



The 5 steps of EAFm



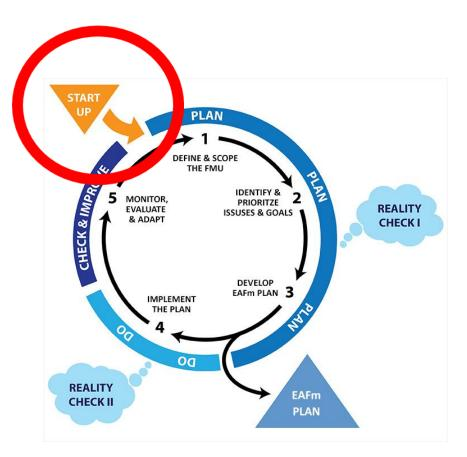
7. EAFM CYCLE OVERVIEW



Startup A

A: Prepare for EAFm

- Decide on the general location for planning
- Identify who should be involved
- Plan for the process



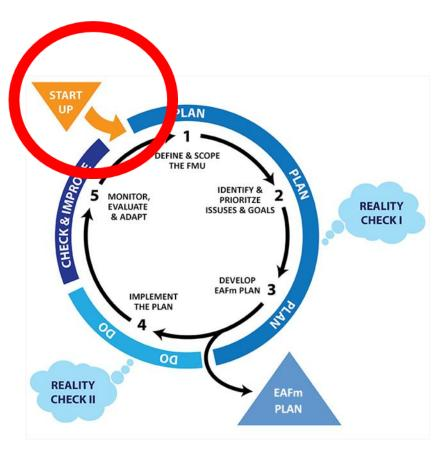


Startup B

B: Stakeholder engagement

Engage stakeholders for:

- Participatory planning
- Co-management



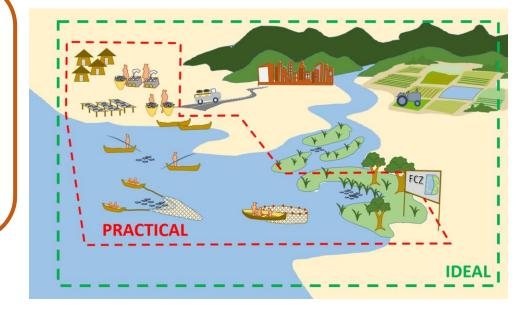


Step 1 Define and scope the Fisherie Management Unit (FMU)



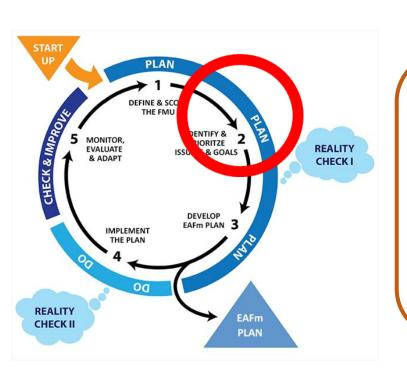
- 1.1 Define the FMU
- 1.2 Agree the FMU vision
- 1.3 Scope the FMU

Provides background information and a vision





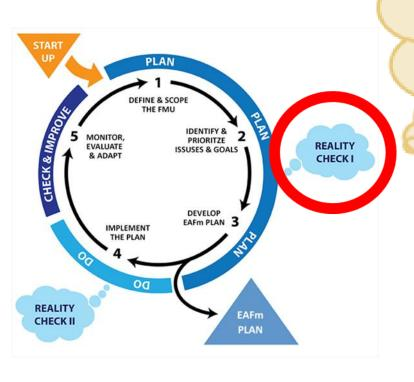
Step 2 Identify & prioritize issues & goals



- 2.1 Identify threats & issues
- 2.2 Define goals for EAFm plan
- 2.3 Prioritize issues



Reality check I



Reality check I

- Constraints & opportunities
- Facilitation / skills
- Conflict management

Are the goals achievable?

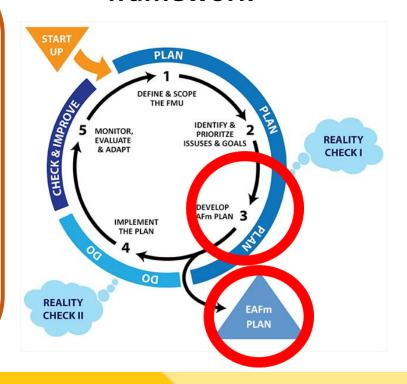
7. EAFM CYCLE OVERVIEW



Step 3 Developing the EAFm plan

- 3.1 Develop management objectives
- 3.2 Develop indicators & benchmarks
- 3.3 Management actions & compliance
- 3.4 Identify sustainable financing
- 3.5 Finalize the EAFm plan

Develops the management framework



EAFm plan template

EAFm Management Plan for FMU XX

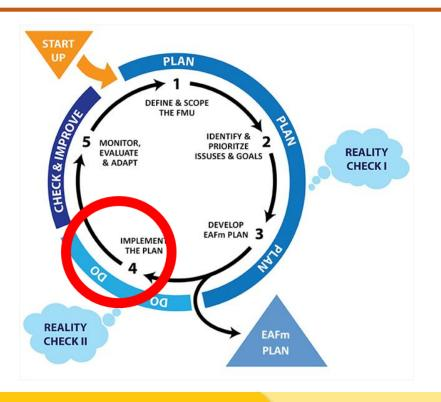
- 1. Vision (Step 1)
- 2. Background (Step1)
- 3. Major threats and issues (Step 2)
- 4. Goals (Step 2)
- 5. Objectives, indicators and benchmarks (Step 3)
- 6. Management actions (Step 3)
- 7. Compliance (Step 3)
- 8. Data and info needs source of data, etc. (Step 3)
- 9. Financing (Step 3)
- 10. Review of the plan timetable for review



Step 4 Implement

4.1 Formalize, communicate and engage

Implements the plan through formalizing and communicating it

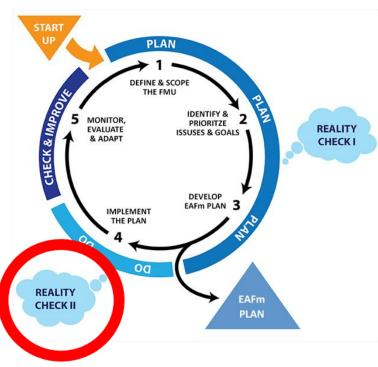




Reality check II

Reality check II

- Governance
- Co-management
- Supportive environment

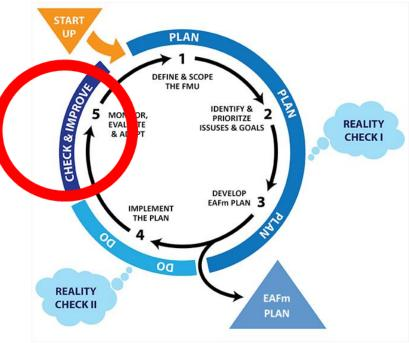


Checks whether the governance and supporting structures are in place



Step 5 Monitor, evaluate, adapt

- 5.1 Monitor & evaluate (M&E) performance of management
- 5.2 Adapt the plan based on M&E



Completes the EAFm cycle with M&E and adapts the plan to start a new cycle



Summary



Planning – Steps 1-3

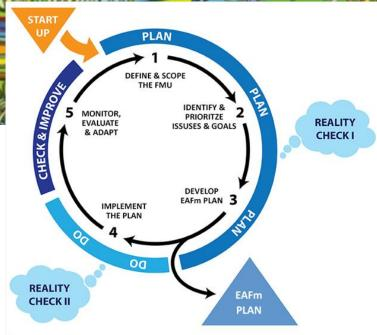
- 1. Define & scope
- 2. Issues & goals
- 3. Objectives, indicators, management actions & compliance, financing

Doing - Step 4

4. Implement

Checking & improving - Step 5

5. Monitor, evaluate and adapt





Key messages

- The EAFm cycle has 5 steps
- Before the first step in the cycle, get organized in the Startup A and B
- The EAFm plan is written from the outputs of **Steps 1-3**
- In Step 4 the plan is implemented
- In Step 5 the plan is evaluated and adapted for the next cycle
- We do a reality check two times to make sure that we can really achieve the goals



Activity: The EAFm steps

Move to the large circle and follow instructions

16



Activity: Form working groups

- Form working groups (may be based on shared fishery/shared geographical area)
- You will work in these groups for much of the rest of the course, developing parts of the EAFm plan as you go through Steps 1–3
- On Day 5, each group will present their draft EAFm plan and receive feedback